Micro-Scale Mobile Robotics

Micro-Scale Mobile Robotics

Eric Diller

Carnegie Mellon University Pittsburgh, PA 15213 USA ediller@cmu.edu

Metin Sitti

Carnegie Mellon University Pittsburgh, PA 15213 USA sitti@cmu.edu



the essence of knowledge

Boston – Delft

Foundations and Trends ${}^{\ensuremath{\mathbb{R}}}$ in Robotics

Published, sold and distributed by: now Publishers Inc. PO Box 1024 Hanover, MA 02339 USA Tel. +1-781-985-4510 www.nowpublishers.com sales@nowpublishers.com

Outside North America: now Publishers Inc. PO Box 179 2600 AD Delft The Netherlands Tel. +31-6-51115274

The preferred citation for this publication is E. Diller and M. Sitti, Micro-Scale Mobile Robotics, Foundations and Trends^{\mathbb{R}} in Robotics, vol 2, no 3, pp 143–259, 2011.

ISBN: 978-1-60198-710-5 © 2013 E. Diller and M. Sitti

All rights reserved. No part of this publication may be reproduced, stored in a retrieval system, or transmitted in any form or by any means, mechanical, photocopying, recording or otherwise, without prior written permission of the publishers.

Photocopying. In the USA: This journal is registered at the Copyright Clearance Center, Inc., 222 Rosewood Drive, Danvers, MA 01923. Authorization to photocopy items for internal or personal use, or the internal or personal use of specific clients, is granted by now Publishers Inc. for users registered with the Copyright Clearance Center (CCC). The 'services' for users can be found on the internet at: www.copyright.com

For those organizations that have been granted a photocopy license, a separate system of payment has been arranged. Authorization does not extend to other kinds of copying, such as that for general distribution, for advertising or promotional purposes, for creating new collective works, or for resale. In the rest of the world: Permission to photocopy must be obtained from the copyright owner. Please apply to now Publishers Inc., PO Box 1024, Hanover, MA 02339, USA; Tel. +1-781-871-0245; www.nowpublishers.com; sales@nowpublishers.com

now Publishers Inc. has an exclusive license to publish this material worldwide. Permission to use this content must be obtained from the copyright license holder. Please apply to now Publishers, PO Box 179, 2600 AD Delft, The Netherlands, www.nowpublishers.com; e-mail: sales@nowpublishers.com

Foundations and Trends[®] in Robotics Volume 2 Issue 3, 2011

Editorial Board

Editor-in-Chief: Henrik Christensen Georgia Institute of Technology United States

Roland Siegwart ETH Zurich Switzerland

Editors

Minoru Asada (Osaka University)
Antonio Bicchi (University of Pisa)
Aude Billard (EPFL)
Cynthia Breazeal (MIT)
Oliver Brock (TU Berlin)
Wolfram Burgard (University of Freiburg)
Udo Frese (University of Bremen)
Ken Goldberg (UC Berkeley)
Hiroshi Ishiguro (Osaka University)
Makoto Kaneko (Osaka University)
Danica Kragic (KTH)
Vijay Kumar (University of Pennsylvania) Simon Lacroix (LAAS)
Christian Laugier (INRIA)
Steve LaValle (UIUC)
Yoshihiko Nakamura (The University of Tokyo)
Brad Nelson (ETH)
Paul Newman (Oxford University)
Daniela Rus (MIT)
Giulio Sandini (University of Genova)
Sebastian Thrun (Stanford)
Manuela Veloso (Carnegie Mellon University)
Markus Vincze (Vienna University)
Alex Zelinsky (CSIRO)

Editorial Scope

Foundations and Trends[®] in Robotics publishes survey and tutorial articles in the following topics:

- Foundations
 - $\circ~$ Mathematical modelling
 - $\circ~{\rm Kinematics}$
 - \circ Dynamics
 - $\circ~$ Estimation Methods
 - $\circ~{\rm Robot}~{\rm Control}$
 - \circ Planning
 - Artificial Intelligence in Robotics
 - Software Systems and Architectures
- Mechanisms and Actuators
 - Kinematic Structures
 - $\circ~$ Legged Systems
 - Wheeled Systems
 - Hands and Grippers
 - Micro and Nano Systems
- Sensors and Estimation
 - Force Sensing and Control
 - Haptic and Tactile Sensors
 - Proprioceptive Systems
 - Range Sensing
 - $\circ~{\rm Robot}$ Vision
 - Visual Servoing
 - Localization, Mapping and SLAM

- Planning and Control
 - Control of manipulation systems
 - Control of locomotion systems
 - Behaviour based systems
 - Distributed systems
 - Multi-Robot Systems
- Human-Robot Interaction
 - Robot Safety
 - Physical Robot Interaction
 - Dialog Systems
 - Interface design
 - Social Interaction
 - Teaching by demonstration
- Industrial Robotics
 - Welding
 - Finishing
 - Painting
 - Logistics
 - Assembly Systems
 - Electronic manufacturing
- Service Robotics
 - Professional service systems
 - Domestic service robots
 - Field Robot Systems
 - Medical Robotics

Information for Librarians

Foundations and Trends[®] in Robotics, 2011, Volume 2, 4 issues. ISSN paper version 1935-8253. ISSN online version 1935-8261. Also available as a combined paper and online subscription.

Foundations and Trends[®] in Robotics Vol. 2, No. 3 (2011) 143–259 © 2013 E. Diller and M. Sitti DOI: 10.1561/2300000023



Micro-Scale Mobile Robotics

Eric Diller¹ and Metin Sitti²

¹ Carnegie Mellon University, NanoRobotics Lab, Department of Mechanical Engineering, Pittsburgh, PA 15213, USA, ediller@cmu.edu

² Carnegie Mellon University, NanoRobotics Lab, Department of Mechanical Engineering, Pittsburgh, PA 15213, USA, sitti@cmu.edu

Abstract

The field of microrobotics has seen tremendous advances in recent years. The principles governing the design of such submillimeter scale robots rely on an understanding of microscale physics, fabrication, and novel control strategies. This monograph provides a tutorial on the relevant physical phenomena governing the operation and design of microrobots, as well as a survey of existing approaches to microrobot design and control. It also provides a detailed practical overview of actuation and control methods that are commonly used to remotely power these designs, as well as a discussion of possible future research directions. Potential high-impact applications of untethered microrobots such as minimally invasive diagnosis and treatment inside the human body, biological studies or bioengineering, microfluidics, desktop micromanufacturing, and mobile sensor networks for environmental and health monitoring are reported.

Contents

1	Introduction	1
1.1	Brief History of Microrobotics	3
2	Microscale Challenges	9
2.1	Microscale Physics and Dynamics	9
2.2	Energy Requirements	25
2.3	Microrobot Fabrication	29
3	Approaches	35
3.1	Actuation Methods	35
3.2	Microrobot Locomotion Methods	50
3.3	Buoyancy	66
3.4	Microrobot Localization	68
3.5	Multi-Robot Control	71
	T	
4	Potential Applications	81
4.1	Microobject Manipulation	81
4.2	Healthcare	89
4.3	Reconfigurable Microrobotics	90
4.4	Scientific Tools	93

5 Conclusions and Open Challenges	95
5.1 Status Summary	95
5.2 What Next?	96
5.3 Conclusions	98
Nomenclature	99
References	103

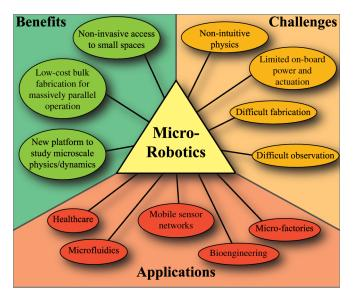


Due to recent advances in micro- and nanoscale science and technology and increasing demand for new microsystems for applications in medicine, biotechnology, manufacturing, and mobile sensor networks, creating tiny mobile robots that could access enclosed small spaces down to the micron scale such as inside the human body and microfluidic devices and could manipulate and interact with micro/nanoscale entities has become a critical issue. Since human or macroscale robot sensing, precision, and size are not sufficient to interact with such tiny objects and access such tiny spaces directly, microrobotics has emerged as a new robotics field to extend our interaction and exploration capabilities to submillimeter scales. Moreover, mobile microrobots could be manufactured cost-effectively in large numbers where a large number of microrobots could enable new massively parallel, self-organizing, reconfigurable, swarm, or distributed systems. For these purposes, many groups have been proposing various unterhered mobile microrobotic systems in the past decade. Such unterhered microrobots could enable many new applications such as minimally invasive diagnosis and treatment inside the human body, biological studies or bioengineering applications inside microfluidic channels, desktop micromanufacturing, and mobile sensor networks for environmental and health monitoring.

2 Introduction

There is no standardized definition of the term *microrobot*. In fact, reported microrobots range in size from single μ ms to the cm scale. However, one common approach defines a microrobot as existing in the size range of hundreds of nm to 1 mm. In some cases, component size scale being micron scale is taken as the crucial aspect, which could then include millimeter or centimeter-scale mobile robots as microrobots. In other cases, overall size scale being micron scale is emphasized where mobile robots able to fit in spaces smaller than a millimeter are considered as microrobots. In this monograph, the latter is used to define microrobots since the overall size dictates the environment in which the robots are capable of accessing, and also tells us something about their capabilities. On the other hand, a more relevant definition when studying novel wireless locomotion schemes might involve the types of physical interactions which dominate the motion and interaction of the robot. Large or centi/milli-scale robots are dominated by inertial and other bulk forces, while the motion of microrobots is dominated by surface area-related forces, including friction, adhesion, drag, and viscous forces at the micro-scale. The lower-bound of microrobots could likewise be when assumptions of the continuity of matter are no longer valid. At sizes below tens of μm , effects such as Brownian motion and chemical interactions could lead to stochastic descriptions of motion behavior. This is the realm of *nanorobots*, and will not be addressed in this survey. Thus, we define microrobots as being roughly in the size range single to hundreds of μm , and being dominated by micro-scale physical forces and effects.

This size range presents significant new challenges in fabrication, actuation, and power supply not seen in larger traditional robotics. This size scale is particularly interesting because new physical principles begin to dominate the behavior. As we go smaller, the balance of different forces changes dramatically, and we see increases in friction and adhesion while the influence of weight and inertia is markedly reduced. Other changes in fluid mechanics, stochastic motions, and shorter time scales also challenge natural engineering notions as to how robotic elements move and interact. These physical effects must be taken into account when designing and operating robots at the small scale.



1.1 Brief History of Microrobotics 3

Fig. 1.1 Diagram showing the benefits, challenges, and potential applications of micro-scale mobile robots.

The benefits, challenges, and potential applications of micro-scale mobile robots are overviewed in Figure 1.1. Here we see that microrobots promise to access small spaces in a non-invasive manner as a new platform for microscale physics/dynamics. Compared with other robotic systems, they can be fabricated inexpensively in bulk for potential massively parallel applications. However, several challenges arise in the design and control of micro-scale robots such as nonintuitive physical forces, limited options for power and actuation, significant fabrication constraints, and difficulty in localizing such tiny robots. The field of microrobotics is particularly exciting due to the potential applications in healthcare, bioengineering, microfluidics, mobile sensor networks, and in micro-factories.

1.1 Brief History of Microrobotics

Advances in and increased use of microelectromechanical systems (MEMS) since the 1990s have driven the development of unterthered microrobots. MEMS fabrication methods allow for precise features to

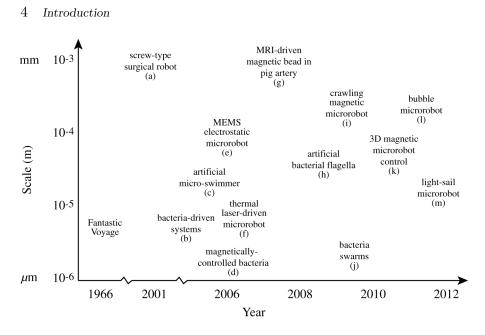


Fig. 1.2 Approximate timeline showing the emerging new microrobot systems as significant milestones. (a) Screw-type surgical robot [100]. (b) Bacteria-driven systems [40]. (c) Artificial micro-swimmer [53]. (d) Magnetically controlled bacteria [133]. (e) MEMS electro-static microrobot [50]. (f) Thermal laser-driven microrobot [201]. (g) MRI-driven magnetic bead in pig artery [132]. (h) Artificial bacterial flagella [236]. (i) Crawling magnetic micro-robot [155]. (j) Bacteria swarms [134]. (k) 3D magnetic microrobot control [115]. (l) Bubble microrobot [96]. (m) Light-sail microrobot [27].

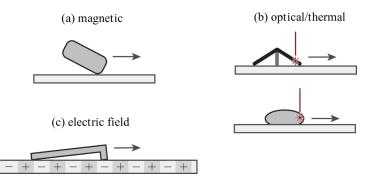
be made from a wide range of materials which can be useful for functionalized microrobots. There has been a surge in microrobotics work in the past few years, and the field is relatively new and is growing fast [186]. Figure 1.2 overviews a few of the new microrobotic technologies which have been published, along with their approximate size scale.

In popular culture, the field of microrobotics is familiar to many due to the 1966 sci-fi movie *Fantastic Voyage*, and later the 1987 movie *Innerspace*. In these films, miniaturized submarine crews are injected inside the human body and perform noninvasive surgery. The first studies in unterhered robots using principles which would develop into microrobot actuation principles were only made recently, such as a magnetically driven screw which moved through tissue [100]. Other significant milestone studies in unterhered microrobotics include a study on bacteria-inspired swimming propulsion [55], bacteria-propelled

1.1 Brief History of Microrobotics 5

beads [14, 40], steerable electrostatic crawling microrobots [50], laser-powered micro-walkers [201], magnetic resonance imaging (MRI) device-driven magnetic beads [132], and magnetically driven mm-scale nickel robots [231]. These first studies have been followed by other novel actuation methods such as helical propulsion [75, 236], stickslip crawling microrobots [155], magnetotactic bacteria swarms as microrobots [135], optically driven "bubble" microrobots [96], and microrobots driven directly by the transfer of momentum from a directed laser spot [27], among others. Figures 1.3 and 1.4 show a number of the existing approaches to microrobot mobility in the literature for motion in 2D/3D. These methods will be discussed in detail in Section 3. It is immediately clear that actual microrobots do not resemble the devices shrunk down in popular microrobotics depictions.

As an additional driving force for the development of mobile microrobots, the Mobile Microrobotics Competition sponsored and run by the National Institute of Standards and Technology (NIST) began in



2D Microrobotic Power and Control

Fig. 1.3 Some existing approaches to mobile microrobot power and control in 2D. (a) Magnetically-driven crawling robots include the Mag- μ Bot [155], the Mag-Mite magnetic crawling microrobot [71], the magnetic microtransporter [173], rolling magnetic microrobot [105], the diamagnetically-levitating mm-scale robot [157], the self-assembled surface swimmer [192], and the magnetic thin-film microrobot [106]. (b) Thermally-driven microrobots include the laser-activated crawling microrobot [201], micro light sailboat [27], and the optically controlled bubble microrobot [96]. (c) Electrically-driven microrobots include the electrostatic scratch-drive microrobot [52] and the electrostatic microboto [174]. Other microrobots which operate in 2D include the piezoelectric-magnetic microrobot MagPieR [28] and the electrowetting droplet microrobot [176].

6 Introduction

(a) chemical propulsion (b) swimming (c) magnetic gradient pulling (d) bio-hybrid propulsion (d) bio-hybrid propulsion

3D Microrobotic Power and Control

Fig. 1.4 Some existing approaches to mobile microrobot power and control in 3D. (a) Chemically-propelled designs include the microtubular jet microrobot [193] and the electroosmotic swimmer [98]. (b) Swimming microrobots include the colloidal magnetic swimmer [53], the magnetic thin-film helical swimmer [226], the micron-scale magnetic helix fabricated by glancing angle deposition [75], the micro-helix microrobot with cargo carrying cage, fabricated by direct laser writing [208] and the micro-helix microrobot with magnetic head, fabricated as thin-film and rolled using residual stress [237]. (c) Microrobots pulled in 3D using magnetic field gradients include the nickel microrobot capable of 5 DOF motion in 3D using the OctoMag system [115] and the MRI-powered and imaged magnetic bead [131]. (d) Bio-hybrid approaches include the artificially-magnetotactic bacteria [99], the chemotactic steering of bacteria-propelled microbeads [110] and the bacteria swarm manipulating micron-scale bricks [134].

2007 as the "nanogram" league of the popular Robocup robot soccer competition [82]. This yearly event has moved to the International Conference on Robotics and Automation (ICRA), and challenges teams to accomplish mobility and manipulation tasks with an unterhered microrobot smaller than 500 μ m on a side. The competition has spurred several research groups to begin research in microrobotics, and has helped define the challenges most pressing to the microrobotics research field.

This monograph introduces the reader to micro-scale robotics in the context of the relevant micro-scale physical effects which govern their operation. It begins with an overview of the most commonly encountered physical effects in Section 2, followed by a review of some of

1.1 Brief History of Microrobotics 7

the microrobot actuation methods used in Section 3. The monograph concludes with a discussion of potential application areas in Section 4 and a summary of the current status of the field, along with a list of important open challenges in Section 5. A list of nomenclature used throughout the monograph is also given at the end.

- "Criteria for significant risk investigations of magnetic resonance diagnostic devices," Technical Report, U.S. Food and Drug Administration, 2003.
- [2] "Solid surface energy data (SFE) for common polymers," http://www.surfacetension.de/solid-surface-energy.htm, 2012.
- [3] J. J. Abbott, O. Ergeneman, M. P. Kummer, A. M. Hirt, and B. J. Nelson, "Modeling magnetic torque and force for controlled manipulation of softmagnetic bodies," 2007 IEEE/ASME International Conference on Advanced Intelligent Mechatronics, vol. 23, no. 6, pp. 1–6, September 2007.
- [4] J. J. Abbott, Z. Nagy, F. Beyeler, and B. Nelson, "Robotics in the small, part I: Microbotics," *Robotics & Automation Magazine*, vol. 14, no. 2, pp. 92–103, June 2007.
- [5] J. J. Abbott, K. E. Peyer, M. C. Lagomarsino, L. Zhang, L. Dong, I. K. Kaliakatsos, and B. J. Nelson, "How Should Microrobots Swim?," *The International journal of Robotics Research*, vol. 28, no. 11–12, p. 1434, July 2009.
- [6] A. Adamson, *Physical Chemistry of Surfaces*. Wiley-Interscience, 6th ed., 1997.
- [7] V. Arabagi, B. Behkam, E. Cheung, and M. Sitti, "Modeling of stochastic motion of bacteria propelled spherical microbeads," *Journal of Applied Physics*, vol. 109, no. 11, p. 114702, 2011.
- [8] V. Arabagi, L. Hines, and M. Sitti, "Design and manufacturing of a controllable miniature flapping wing robotic platform," *The International Journal of Robotics Research*, vol. 31, no. 6, pp. 785–800, February 2012.

- [9] F. Arai, D. Ando, T. Fukuda, Y. Nonoda, and T. Oota, "Micro manipulation based on micro physics — strategy based on attractive force reduction and stress measurement," in *IEEE/RSJ International Conference on Intelligent Robots and Systems*, vol. 2, pp. 236–241, Pittsburgh, PA, 1995.
- [10] L. Arcese, M. Fruchard, F. Beyeler, A. Ferreira, and B. J. Nelson, "Adaptive backstepping and MEMS force sensor for an MRI-guided microrobot in the vasculature," in *International Conference on Robotics and Automation*, pp. 4121–4126, 2011.
- [11] M. Aus, C. Cheung, and B. Szpunar, "Saturation magnetization of porosityfree nanocrystalline cobalt," *Journal of materials science letters*, vol. 7, pp. 1949–1952, 1998.
- [12] S. P. Beeby, M. J. Tudor, and N. M. White, "Energy harvesting vibration sources for microsystems applications," *Measurement Science and Technology*, vol. 17, no. 12, pp. R175–R195, December 2006.
- [13] B. Behkam and M. Sitti, "Design methodology for biomimetic propulsion of miniature swimming robots," *Journal of Dynamic Systems, Measurement, and Control*, vol. 128, no. 1, p. 36, 2006.
- [14] B. Behkam and M. Sitti, "Bacterial flagella-based propulsion and on/off motion control of microscale objects," *Applied Physics Letters*, vol. 90, p. 023902, 2007.
- [15] B. Behkam and M. Sitti, "Effect of quantity and configuration of attached bacteria on bacterial propulsion of microbeads," *Applied Physics Letters*, vol. 93, no. 22, p. 223901, December 2008.
- [16] B. Behkam and M. Sitti, "Characterization of bacterial actuation of microobjects," in *International Conference on Robotics and Automation*, pp. 1022– 1027, May 2009.
- [17] K. Belharet, D. Folio, and A. Ferreira, "Endovascular navigation of a ferromagnetic microrobot using MRI-based predictive control," in 2010 IEEE/RSJ International Conference on Intelligent Robots and Systems, pp. 2804–2809, October 2010.
- [18] C. Bergeles, G. Fagogenis, J. Abbott, and B. Nelson, "Tracking intraocular microdevices based on colorspace evaluation and statistical color/shape information," in *International Conference on Robotics and Automation*, pp. 3934– 3939, 2009.
- [19] C. Bergeles, B. E. Kratochvil, and B. J. Nelson, "Visually servoing magnetic intraocular microdevices," *IEEE Transactions on Robotics*, vol. 28, no. 4, pp. 798–809, 2012.
- [20] P. Bernhard and P. Renaud, "Microstereolithography: Concepts and applications," in *International Conference on Emerging Technologies and Factory Automation*, pp. 289–298, 2001.
- [21] R. Bjork, C. R. H. Bahl, A. Smith, and N. Pryds, "Comparison of adjustable permanent magnetic field sources," *Journal of Magnetism and Magnetic Materials*, vol. 322, no. 22, pp. 3664–3671, November 2010.
- [22] J. Black, Handbook of Biomaterial Properties. Springer, 1998.

- [23] K.-F. Böhringer, B. R. Donald, and N. C. MacDonald, "Programmable force fields for distributed manipulation, with applications to MEMS actuator arrays and vibratory parts feeders," *The International Journal of Robotics Research*, vol. 18, no. 2, pp. 168–200, February 1999.
- [24] P. Braillon Magnetic plate comprising permanent magnets and electropermanent magnets, 1978.
- [25] T. Braun, V. Barwich, M. Ghatkesar, A. Bredekamp, C. Gerber, M. Hegner, and H. Lang, "Micromechanical mass sensors for biomolecular detection in a physiological environment," *Physical Review E*, vol. 72, no. 3, pp. 1–9, 2005.
- [26] W. C. Brown, "The history of power transmission by radio waves," *IEEE Transactions on Microwave Theory and Techniques*, vol. 32, no. 9, pp. 1230–1242, 1984.
- [27] A. Buzas, L. Kelemen, A. Mathesz, L. Oroszi, G. Vizsnyiczai, T. Vicsek, and P. Ormos, "Light sailboats: Laser driven autonomous microrobots," *Applied Physics Letters*, vol. 101, no. 4, p. 041111, 2012.
- [28] N. Chaillet and S. Régnier, "First experiments on MagPieR: a planar wireless magnetic and piezoelectric microrobot," in *IEEE International Conference on Robotics and Automation*, pp. 102–108, 2011.
- [29] H.-C. Chang and L. Yeo, *Electrokinetically-Driven Microfluidics and Nanofluidics*. Cambridge University Press, 2009.
- [30] D. K. Cheng, Field and Wave Electromagnetics. Addison-Wesley Publishing Company, Inc., 2nd ed., 1992.
- [31] J.-W. Choi, E. MacDonald, and R. Wicker, "Multi-material microstereolithography," *The International Journal of Advanced Manufacturing Technology*, vol. 49, no. 5–8, pp. 543–551, December 2009.
- [32] R. Clift, J. Grace, and M. E. Weber, Bubbles, Drops, and Particles. Academic Press, 2005.
- [33] K. A. Cook-Chennault, N. Thambi, and A. M. Sastry, "Powering MEMS portable devices — a review of non-regenerative and regenerative power supply systems with special emphasis on piezoelectric energy harvesting systems," *Smart Materials and Structures*, vol. 17, no. 4, p. 043001, August 2008.
- [34] O. Cugat, J. Delamare, and G. Reyne, "Magnetic micro-actuators and systems (MAGMAS)," *IEEE Transactions on Magnetics*, vol. 39, no. 6, pp. 3607–3612, November 2003.
- [35] B. Cullity and C. Graham, *Introduction to Magnetic Materials*. Wiley-IEEE Press, 2008.
- [36] T. Czerwiec, N. Renevier, and H. Michel, "Low-temperature plasma-assisted nitriding," Surface and Coatings Technology, vol. 131, pp. 267–277, 2000.
- [37] C. Dahmen, D. Folio, T. Wortmann, A. Kluge, A. Ferreira, and S. Fatikow, "Evaluation of a MRI based propulsion/control system aiming at targeted micro/nano-capsule therapeutics," in *International Conference on Intelligent Robots and Systems*, pp. 2565–2570, 2012.
- [38] H. Danan, A. Herr, and A. Meyer, "New determinations of the saturation magnetization of nickel and iron," *Journal of Applied Physics*, vol. 39, no. 2, p. 669, 1968.

- [39] J. H. Daniel, A. Sawant, M. Teepe, C. Shih, R. A. Street, and L. E. Antonuk, "Fabrication of high aspect-ratio polymer microstructures for large-area electronic portal x-ray imagers," *Sensors and Actuators. A, Physical*, vol. 140, no. 2, pp. 185–193, November 2007.
- [40] N. Darnton, L. Turner, K. Breuer, and H. C. Berg, "Moving fluid with bacterial carpets," *Biophysical journal*, vol. 86, no. 3, pp. 1863–70, March 2004.
- [41] T. Deffieux, J.-L. Gennisson, M. Tanter, and M. Fink, "Assessment of the mechanical properties of the musculoskeletal system using 2-D and 3-D very high frame rate ultrasound," *IEEE Transactions on Ultrasonics, Ferroelectrics, and Frequency Control*, vol. 55, no. 10, pp. 2177–2190, October 2008.
- [42] R. Di Leonardo, L. Angelani, D. Dell'arciprete, G. Ruocco, V. Iebba, S. Schippa, M. P. Conte, F. Mecarini, F. De Angelis, and E. Di Fabrizio, "Bacterial ratchet motors," *Proceedings of the National Academy of Sciences* of the United States of America, vol. 107, no. 21, pp. 9541–5, May 2010.
- [43] E. Diller, S. Floyd, C. Pawashe, and M. Sitti, "Control of multiple heterogeneous magnetic microrobots in two dimensions on nonspecialized surfaces," *IEEE Transactions on Robotics*, vol. 28, no. 1, pp. 172–182, 2012.
- [44] E. Diller, J. Giltinan, and M. Sitti, "Independent control of multiple magnetic microrobots in three dimensions," *The International Journal of Robotics Research*, vol. 32, no. 5, pp. 614–631, May 2013.
- [45] E. Diller, S. Miyashita, and M. Sitti, "Magnetic hysteresis for multi-state addressable magnetic microrobotic control," in *International Conference on Intelligent Robots and Systems*, pp. 2325–2331, 2012.
- [46] E. Diller, S. Miyashita, and M. Sitti, "Remotely Addressable Magnetic Composite Micropumps," *RSC Advances*, vol. 2, no. 9, pp. 3850–3856, February 2012.
- [47] E. Diller, C. Pawashe, S. Floyd, and M. Sitti, "Assembly and disassembly of magnetic mobile micro-robots towards deterministic 2-D reconfigurable microsystems," *The International Journal of Robotics Research*, vol. 30, no. 14, pp. 1667–1680, September 2011.
- [48] E. Diller, Z. Ye, and M. Sitti, "Rotating magnetic micro-robots for versatile non-contact fluidic manipulation of micro-objects," in *IEEE International Conference on Robots and Systems*, pp. 1291–1296, 2011.
- [49] G. Dogangil and O. Ergeneman, "Toward targeted retinal drug delivery with wireless magnetic microrobots," in *International Conference on Intelligent Robots and Systems*, pp. 1921–1926, 2008.
- [50] B. R. Donald and C. G. Levey, "An unterhered, electrostatic, globally controllable MEMS micro-robot," *Journal of Microelectromechanical Systems*, vol. 15, no. 1, pp. 1–15, 2006.
- [51] B. R. Donald, C. G. Levey, C. D. McGray, D. Rus, and M. Sinclair, "Power delivery and locomotion of untethered microactuators," *Journal of Microelec*tromechanical Systems, vol. 12, no. 6, pp. 947–959, 2003.
- [52] B. R. Donald, C. G. Levey, and I. Paprotny, "Planar microassembly by parallel actuation of MEMS microrobots," *Journal of Microelectromechanical Systems*, vol. 17, no. 4, pp. 789–808, 2008.

- [53] R. Dreyfus, J. Baudry, M. L. Roper, M. Fermigier, H. A. Stone, and J. Bibette, "Microscopic artificial swimmers," *Nature*, vol. 437, no. 7060, pp. 862–865, October 2005.
- [54] S. Earnshaw, "On the nature of the molecular forces which regulate the constitution of the luminiferous ether," *Transactions of the Cambridge Philosophical Society*, vol. 7, pp. 97–112, July 1842.
- [55] J. Edd, S. Payen, B. Rubinsky, M. Stoller, and M. Sitti, "Biomimetic propulsion for a swimming surgical micro-robot," in *International Conference on Intelligent Robots and Systems*, pp. 2583–2588, 2003.
- [56] M. R. Edwards, R. W. Carlsen, and M. Sitti, "Near and far-wall effects on the three-dimensional motion of bacteria-driven microbeads," *Applied Physics Letters*, vol. 102, p. 143701, 2013.
- [57] C. Elbuken, M. Khamesee, and M. Yavuz, "Design and implementation of a micromanipulation system using a magnetically levitated MEMS robot," *IEEE/ASME Transactions on Mechatronics*, vol. 14, no. 4, pp. 434–445, August 2009.
- [58] O. Ergeneman and G. Chatzipirpiridis, "In vitro oxygen sensing using intraocular microrobots," *IEEE Transactions on Biomedical Engineering*, vol. 59, no. 11, pp. 3104–3109, September 2012.
- [59] H. Faxen, "Die Bewegung einer starren Kugel längs der Achse eines mit zäher Flüssigkeit gefüllten Rohres," Arkiv foer Matematik, Astronomi och Fysik, vol. 17, no. 27, pp. 1–28, 1923.
- [60] R. Fearing, "Survey of Sticking Effects for Micro Parts Handling," in *IEEE/RSJ International Conference on Intelligent Robots and Systems*, pp. 212–217, Pittsburgh, PA, 1995.
- [61] D. Felekis, S. Muntwyler, H. Vogler, F. Beyeler, U. Grossniklaus, and B. J. Nelson, "Quantifying growth mechanics of living, growing plant cells in situ using microrobotics," *Micro & Nano Letters*, vol. 6, no. 5, p. 311, 2011.
- [62] D. J. Filipiak, A. Azam, T. G. Leong, and D. H. Gracias, "Hierarchical selfassembly of complex polyhedral microcontainers," *Journal of Micromechanics* and Microengineering, vol. 19, no. 7, pp. 1–6, July 2009.
- [63] S. Filiz, L. Xie, L. E. Weiss, and O. Ozdoganlar, "Micromilling of microbarbs for medical implants," *International Journal of Machine Tools and Manufacture*, vol. 48, no. 3–4, pp. 459–472, March 2008.
- [64] R. A. Fishman, Cerebrospinal Fluid in Diseases of the Nervous System. Saunders, 2nd ed., 1980.
- [65] S. Floyd, E. Diller, C. Pawashe, and M. Sitti, "Control methodologies for a heterogeneous group of untethered magnetic micro-robots," *The International Journal of Robotics Research*, vol. 30, no. 13, pp. 1553–1565, March 2011.
- [66] S. Floyd, C. Pawashe, and M. Sitti, "Microparticle manipulation using multiple unterhered magnetic micro-robots on an electrostatic surface," in *IEEE/RSJ International Conference on Intelligent Robots and Systems*, 2009. *IROS 2009*, pp. 528–533, October 2009.
- [67] S. Floyd, M. Sitti, and C. Pawashe, "Two-dimensional contact and non-contact micro-manipulation in liquid using an unterhered mobile magnetic microrobot," *IEEE Transactions on Robotics*, vol. 25, no. 6, pp. 1332–1342, 2009.

- [68] T. W. R. Fountain, P. V. Kailat, and J. J. Abbott, "Wireless control of magnetic helical microrobots using a rotating-permanent-magnet manipulator," in *IEEE International Conference on Robotics and Automation*, pp. 576–581, May 2010.
- [69] D. D. Frantz and A. D. Wiles, "Accuracy assessment protocols for electromagnetic tracking systems," *Physics in Medicine and Biology*, vol. 48, no. 14, pp. 2241–2251, 2003.
- [70] W. M. Frix, G. G. Karady, and B. A. Venetz, "Comparison of calibration systems for magnetic field measurement equipment," *IEEE Transactions on Power Delivery*, vol. 9, no. 1, pp. 100–108, 1994.
- [71] D. R. Frutiger, K. Vollmers, B. E. Kratochvil, and B. J. Nelson, "Small, fast, and under control: Wireless resonant magnetic micro-agents," *The International Journal of Robotics Research*, vol. 29, no. 5, pp. 613–636, November 2009.
- [72] B. Gady, D. Schleef, R. Reifenberger, D. Rimai, and L. DeMejo, "Identification of electrostatic and van der Waals interaction forces between a micrometer-size sphere and a flat substrate," *Physical Review. B, Condensed Matter*, vol. 53, no. 12, pp. 8065–8070, March 1996.
- [73] M. Gauthier, S. Régnier, P. Rougeot, and N. Chaillet, "Analysis of forces for micromanipulations in dry and liquid media," *Journal of Micromechatronics*, vol. 3, no. 3–4, pp. 389–413, 2006.
- [74] A. P. Gerratt, I. Penskiy, and S. Bergbreiter, "SOI/elastomer process for energy storage and rapid release," *Journal of Micromechanics and Microengineering*, vol. 20, no. 10, p. 104011, October 2010.
- [75] A. Ghosh and P. Fischer, "Controlled propulsion of artificial magnetic nanostructured propellers," *Nano Letters*, vol. 9, no. 6, pp. 2243–5, June 2009.
- [76] K. Gilpin, A. Knaian, and D. Rus, "Robot pebbles: One centimeter modules for programmable matter through self-disassembly," in *IEEE International Conference on Robotics and Automation*, pp. 2485–2492, 2010.
- [77] B. Gimi, D. Artemov, T. Leong, D. H. Gracias, and Z. M. Bhujwalla, "MRI of regular-shaped cell-encapsulating polyhedral microcontainers," *Magnetic resonance in medicine*, vol. 58, no. 6, pp. 1283–1287, December 2007.
- [78] R. B. Goldfarb and F. R. Fickett, Units for Magnetic Properties. US Department of Commerce, National Bureau of Standards, 1985.
- [79] A. J. Goldman, R. G. Cox, and H. Brenner, "Slow viscous motion of a sphere parallel to a plane wall-I Motion through a quiescent fluid," *Chemical Engineering Science*, vol. 22, no. 4, pp. 637–651, 1967.
- [80] S. C. Goldstein, J. D. Campbell, and T. C. Mowry, "Programmable Matter," *Computer*, vol. 38, no. 6, pp. 99–101, 2005.
- [81] J. Gong, S.-K. Fan, and C.-J. Kim, "Portable digital microfluidics platform with active but disposable lab-on-chip," in *International Conference on Micro Electro Mechanical Systems*, vol. 3, pp. 355–358, 2004.
- [82] J. J. Gorman, C. D. McGray, and R. A. Allen, "Mobile microrobot characterization through performance-based competitions," in *Proceedings of the 9th Workshop on Performance Metrics for Intelligent Systems*, pp. 122–126, New York, NY, USA: ACM Press, 2009.

- [83] S. Guo and Y. Hasegaw, "Fish-like underwater microrobot with multi DOF," in International Symposium on Micromechatronics and Human Science, pp. 63–68, 2001.
- [84] M. Hagiwara, T. Kawahara, T. Iijima, and F. Arai, "High-speed magnetic microrobot actuation in a microfluidic chip by a fine V-groove surface," *Transactions on Robotics*, vol. 29, no. 2, pp. 363–372, 2013.
- [85] J. Happel and H. Brenner, Low Reynolds Number Hydrodynamics. Prentice-Hall, 1965.
- [86] F. Heslot, A. Cazabat, P. Levinson, and N. Fraysse, "Experiments on wetting on the scale of nanometers: Influence of the surface energy," *Physical Review Letters*, vol. 65, no. 5, pp. 599–602, 1990.
- [87] P. Hess, "Laser diagnostics of mechanical and elastic properties of silicon and carbon films," *Applied Surface Science*, vol. 106, pp. 429–437, 1996.
- [88] H. Hinghofer-Szalkay and J. E. Greenleaf, "Continuous monitoring of blood volume changes in humans," *Journal of Applied Physiology*, vol. 63, no. 3, pp. 1003–1007, September 1987.
- [89] N. M. Holbrook and M. A. Zwieniecki, "Transporting water to the tops of trees quick study," *Physics Today*, vol. 61, pp. 76–77, 2008.
- [90] S. Hollar, A. Flynn, S. Bergbreiter, S. Member, and K. S. J. Pister, "Robot leg motion in a planarized-SOI, two-layer poly-Si process," *Journal of Microelectromechanical Systems*, vol. 14, no. 4, pp. 725–740, 2005.
- [91] A. Holmes and G. Hong, "Axial-flow microturbine with electromagnetic generator: Design, CFD simulation and prototype demonstration," in *IEEE International Conference on Micro Electro Mechanical Systems*, pp. 568–571, 2004.
- [92] T. Honda, K. I. Arai, and K. Ishiyama, "Micro swimming mechanisms propelled by external magnetic fields," *IEEE Transactions on Magnetics*, vol. 32, no. 5, pp. 5085–5087, 1996.
- [93] S. B. Horowitz, M. Sheplak, L. N. Cattafesta, and T. Nishida, "A MEMS acoustic energy harvester," *Journal of Micromechanics and Microengineering*, vol. 16, no. 9, pp. S174–S181, 2006.
- [94] D. L. Hu, B. Chan, and J. W. M. Bush, "The hydrodynamics of water strider locomotion," *Nature*, vol. 424, no. 6949, pp. 663–666, August 2003.
- [95] W. Hu, K. S. Ishii, Q. Fan, and A. T. Ohta, "Hydrogel microrobots actuated by optically generated vapour bubbles," *Lab on a Chip*, vol. 12, no. 19, pp. 3821– 6, August 2012.
- [96] W. Hu, K. S. Ishii, and A. T. Ohta, "Micro-assembly using optically controlled bubble microrobots," *Applied Physics Letters*, vol. 99, no. 9, p. 094103, 2011.
- [97] W. Hu, B. Yang, C. Peng, and S. W. Pang, "Three-dimensional SU-8 structures by reversal UV imprint," *Journal of Vacuum Science & Technol*ogy B: Microelectronics and Nanometer Structures, vol. 24, no. 5, p. 2225, 2006.
- [98] G. Hwang, R. Braive, L. Couraud, A. Cavanna, O. Abdelkarim, I. Robert-Philip, A. Beveratos, I. Sagnes, S. Haliyo, and S. Regnier, "Electro-osmotic propulsion of helical nanobelt swimmers," *The International Journal of Robotics Research*, vol. 30, no. 7, pp. 806–819, June 2011.

- [99] D. Hyung Kim, P. Seung Soo Kim, A. Agung Julius, and M. Jun Kim, "Threedimensional control of Tetrahymena pyriformis using artificial magnetotaxis," *Applied Physics Letters*, vol. 100, no. 5, p. 053702, 2012.
- [100] K. Ishiyama, M. Sendoh, A. Yamazaki, and K. I. Arai, "Swimming micromachine driven by magnetic torque," *Sensors and Actuators A: Physical*, vol. 91, no. 1–2, pp. 141–144, June 2001.
- [101] J. Israelachivili, Intermolecular and Surface Forces. Academic Press, 1992.
- [102] E. W. Jager, E. Smela, and O. Inganäs, "Microfabricating conjugated polymer actuators," *Science*, vol. 290, no. 5496, pp. 1540–5, November 2000.
- [103] M. K. Jain and C. A. Grimes, "A wireless magnetoelastic micro-sensor array for simultaneous measurement of temperature and pressure," *IEEE Transactions on Magnetics*, vol. 37, no. 4, pp. 2022–2024, July 2001.
- [104] P. Jena, E. Diller, J. Giltinan, and M. Sitti, "Neutrally Buoyant Microrobots for Enhanced 3D Control," in *International Conference on Intelligent Robots* and Systems, workshop on Magnetically Actuated Multiscale Medical Robots, 2012.
- [105] G.-L. Jiang, Y.-H. Guu, C.-N. Lu, P.-K. Li, H.-M. Shen, L.-S. Lee, J. A. Yeh, and M. T.-K. Hou, "Development of rolling magnetic microrobots," *Journal* of Micromechanics and Microengineering, vol. 20, no. 8, p. 085042, August 2010.
- [106] W. Jing, X. Chen, S. Lyttle, and Z. Fu, "A magnetic thin film microrobot with two operating modes," in *International Conference on Robotics and Automation*, pp. 96–101, 2011.
- [107] D. H. Kaelble and J. Moacanin, "A surface energy analysis of bioadhesion," *Polymer*, vol. 18, no. 5, pp. 475–482, May 1977.
- [108] M. Kalontarov, M. T. Tolley, H. Lipson, and D. Erickson, "Hydrodynamically driven docking of blocks for 3D fluidic assembly," *Microfluidics and Nanofluidics*, vol. 9, no. 2–3, pp. 551–558, February 2010.
- [109] T. Kawahara and M. Sugita, "On-chip manipulation and sensing of microorganisms by magnetically driven microtools with a force sensing structure," in *International conference on Robotics and Automation*, pp. 4112–4117, 2012.
- [110] D. H. Kim, A. Liu, E. Diller, and M. Sitti, "Chemotactic steering of bacteria propelled microbeads," *Biomedical Microdevices*, vol. 14, no. 6, pp. 1009–1017, September 2012.
- [111] D. H. Kim, E. B. Steager, U. K. Cheang, D. Byun, and M. J. Kim, "A comparison of vision-based tracking schemes for control of microbiorobots," *Journal of Micromechanics and Microengineering*, vol. 20, no. 6, p. 065006, June 2010.
- [112] M. Kim, "Influence of substrates on the elastic reaction of films for the microindentation tests," *Thin Solid Films*, vol. 168, pp. 12–16, 1996.
- [113] M. J. Kim and K. S. Breuer, "Use of bacterial carpets to enhance mixing in microfluidic systems," *Journal of Fluids Engineering*, vol. 129, no. 3, p. 319, 2007.
- [114] D. Klarman, D. Andelman, and M. Urbakh, "A model of electrowetting, reversed electrowetting and contact angle saturation," *Langmuir*, vol. 27, no. 10, pp. 6031–6041, 2011.

- [115] M. P. Kummer, J. J. Abbott, B. Kratochvil, R. Borer, A. Sengul, and B. J. Nelson, "OctoMag: An electromagnetic system for 5-DOF wireless micromanipulation," *IEEE Transactions on Robotics*, vol. 26, no. 6, pp. 1006–1017, 2010.
- [116] A. Kurs, A. Karalis, R. Moffatt, J. D. Joannopoulos, P. Fisher, and M. Soljacic, "Wireless power transfer via strongly coupled magnetic resonances," *Science*, vol. 317, no. 5834, pp. 83–86, July 2007.
- [117] J. Kymissis, C. Kendall, J. Paradiso, and N. Gershenfeld, "Parasitic power harvesting in shoes," in *IEEE International Conference on Wearable Comput*ing, pp. 132–139, 1998.
- [118] M. C. Lagomarsino, F. Capuani, and C. P. Lowe, "A simulation study of the dynamics of a driven filament in an Aristotelian fluid," *Journal of Theoretical Biology*, vol. 224, no. 2, pp. 215–224, September 2003.
- [119] A. Lai, R. Duggirala, and S. Tin, "Radioisotope powered electrostatic microactuators and electronics," in *International Conference on Solid-State Sensors*, *Actuators and Microsystems*, pp. 269–273, 2007.
- [120] P. X. Lan, J. W. Lee, Y.-J. Seol, and D.-W. Cho, "Development of 3D PPF/DEF scaffolds using micro-stereolithography and surface modification," *Journal of materials science. Materials in medicine*, vol. 20, no. 1, pp. 271–9, January 2009.
- [121] E. Lauga and T. R. Powers, "The hydrodynamics of swimming microorganisms," *Reports on Progress in Physics*, vol. 72, no. 9, p. 096601, September 2009.
- [122] J. S. Lee, W. Yim, C. Bae, and K. J. Kim, "Wireless actuation and control of ionic polymer-metal composite actuator using a microwave link," *International Journal of Smart and Nano Materials*, vol. 3, no. 4, pp. 244–262, 2012.
- [123] H. Li and A. Lal, "Self-reciprocating radioisotope-powered cantilever," Journal of Applied Physics, vol. 92, no. 2, pp. 1122–1127, 2002.
- [124] J. Lighthill, "Flagellar hydrodynamics," SIAM Review, vol. 18, no. 2, pp. 161– 230, 1976.
- [125] Q. Liu and A. Prosperetti, "Wall effects on a rotating sphere," Journal of Fluid Mechanics, vol. 657, pp. 1–21, 2010.
- [126] D. G. Lowe, "Object recognition from local scale-invariant features," in Proceedings of the Seventh IEEE International Conference on Computer Vision, vol. 2, pp. 1150–1157, 1999.
- [127] D. G. Lowe, "Distinctive image features from scale-invariant keypoints," International Journal of Computer Vision, vol. 60, no. 2, pp. 91–110, November 2004.
- [128] K. Y. Ma, P. Chirarattananon, S. B. Fuller, and R. J. Wood, "Controlled flight of a biologically inspired, insect-scale robot," *Science*, vol. 340, no. 6132, pp. 603–607, May 2013.
- [129] A. W. Mahoney, D. L. Cowan, and K. M. Miller, "Control of untethered magnetically actuated tools using a rotating permanent magnet in any position," in *International conference on Robotics and Automation*, pp. 3375–3380, 2012.
- [130] A. W. Mahoney, J. C. Sarrazin, E. Bamberg, and J. J. Abbott, "Velocity control with gravity compensation for magnetic helical microswimmers," *Advanced Robotics*, vol. 25, no. 8, pp. 1007–1028, May 2011.

- [131] S. Martel, O. Felfoul, J.-B. Mathieu, A. Chanu, S. Tamaz, M. Mohammadi, M. Mankiewicz, and N. Tabatabaei, "MRI-based medical nanorobotic platform for the control of magnetic nanoparticles and flagellated bacteria for target interventions in human capillaries," *The International Journal of Robotics Research*, vol. 28, no. 9, pp. 1169–1182, September 2009.
- [132] S. Martel, J. Mathieu, O. Felfoul, A. Chanu, E. Aboussouan, S. Tamaz, P. Pouponneau, G. Beaudoin, G. Soulez, and M. Mankiewicz, "Automatic navigation of an untethered device in the artery of a living animal using a conventional clinical magnetic resonance imaging system," *Applied Physics Letters*, vol. 90, p. 114105, 2007.
- [133] S. Martel, J. J.-B. Mathieu, O. Felfoul, A. Chanu, E. Aboussouan, S. Tamaz, P. Pouponneau, G. Beaudoin, G. Soulez, M. Mankiewicz, and L. Yahia, "Automatic navigation of an untethered device in the artery of a living animal using a conventional clinical magnetic resonance imaging system," *Applied Physics Letters*, vol. 90, no. 11, p. 114105, 2007.
- [134] S. Martel and M. Mohammadi, "Using a swarm of self-propelled natural microrobots in the form of flagellated bacteria to perform complex micro-assembly tasks," in *International Conference on Robotics and Automation*, pp. 500–505, 2010.
- [135] S. Martel, C. Tremblay, S. Ngakeng, and G. Langlois, "Controlled manipulation and actuation of micro-objects with magnetotactic bacteria," *Applied Physics Letters*, vol. 89, p. 233904, 2006.
- [136] M. Mastrangeli, S. Abbasi, C. Varel, C. Van Hoof, J.-P. Celis, and K. F. Böhringer, "Self-assembly from milli- to nanoscales: methods and applications," *Journal of Micromechanics and Microengineering*, vol. 19, no. 8, p. 083001, July 2009.
- [137] J. B. Mathieu, G. Beaudoin, and S. Martel, "Method of propulsion of a ferromagnetic core in the cardiovascular system through magnetic gradients generated by an MRI system," *IEEE Transactions on Biomedical Engineering*, vol. 53, no. 2, pp. 292–299, 2006.
- [138] J. B. Mathieu and S. Martel, "In vivo validation of a propulsion method for untethered medical microrobots using a clinical magnetic resonance imaging system," in *International Conference on Intelligent Robots and Systems*, pp. 502–508, 2007.
- [139] D. Maugis, "Adhesion of spheres: The JKR-DMT transition using a Dugdale model," Journal of Colloid and Interface Science, vol. 150, no. 1, 1992.
- [140] D. W. McRobbie, "Occupational exposure in MRI," The British Journal of Radiology, vol. 85, no. 1012, pp. 293–312, April 2012.
- [141] D. C. Meeker, E. H. Maslen, R. C. Ritter, and F. M. Creighton, "Optimal realization of arbitrary forces in a magnetic stereotaxis system," *IEEE Transactions on Magnetics*, vol. 32, no. 2, pp. 320–328, November 1996.
- [142] A. Menciassi, A. Eisinberg, I. Izzo, and P. Dario, "From macro to micro manipulation: Models and experiments," *IEEE/ASME Transactions on Mechatronics*, vol. 9, no. 2, pp. 311–320, June 2004.
- [143] S. Meninger, J. O. Mur-Miranda, R. Amirtharajah, A. Chandrakasan, and J. Lang, "Vibration-to-electric energy conversion," in *International Sympo*sium on Low Power Electronics and Design, pp. 48–53, 1999.

- [144] S. Miyashita, E. Diller, and M. Sitti, "Two-dimensional magnetic micromodule reconfigurations based on inter-modular interactions," *The International Journal of Robotics Research*, vol. 32, no. 5, pp. 591–613, May 2013.
- [145] B. Munson, D. Young, and T. Okiishi, Fundamentals of Fluid Mechanics. John Wiley and Sons, Inc., 2002.
- [146] Z. Nagy, M. Fluckiger, and O. Ergeneman, "A wireless acoustic emitter for passive localization in liquids," in *IEEE International Conference on Robotics* and Automation, pp. 2593–2598, Kobe, 2009.
- [147] B. J. Nelson, I. K. Kaliakatsos, and J. J. Abbott, "Microrobots for minimally invasive medicine.," *Annual review of biomedical engineering*, vol. 12, pp. 55– 85, August 2010.
- [148] G. Neumann, P. DePablo, A. Finckh, L. B. Chibnik, F. Wolfe, and J. Duryea, "Patient repositioning reproducibility of joint space width measurements on hand radiographs," *Arthritis Care & Research*, vol. 63, no. 2, pp. 203–207, February 2011.
- [149] N. Olamaei, F. Cheriet, G. Beaudoin, and S. Martel, "MRI visualization of a single 15 m navigable imaging agent and future microrobot," in Annual International Conference of the IEEE Engineering in Medicine and Biology Society, pp. 4355–8, January 2010.
- [150] D. Olsen and J. Osteraas, "The critical surface tension of glass," Journal of Physical Chemistry, vol. 68, no. 9, pp. 2730–2732, 1964.
- [151] C. D. Onal, O. Ozcan, and M. Sitti, "Automated 2-D nanoparticle manipulation using atomic force microscopy," *IEEE Transactions on Nanotechnology*, vol. 10, no. 3, pp. 472–481, 2011.
- [152] S. Palagi and V. Pensabene, "Design and development of a soft magneticallypropelled swimming microrobot," in *International conference on Robotics and Automation*, pp. 5109–5114, 2011.
- [153] I. Paprotny, C. G. Levey, P. K. Wright, and B. R. Donald, "Turning-rate selective control: A new method for independent control of stress-engineered MEMS microrobots," in *Robotics: Science and Systems*, 2012.
- [154] C. Pawashe, S. Floyd, E. Diller, and M. Sitti, "Two-dimensional autonomous microparticle manipulation strategies for magnetic microrobots in fluidic environments," *IEEE Transactions on Robotics*, vol. 28, no. 2, pp. 467–477, 2012.
- [155] C. Pawashe, S. Floyd, and M. Sitti, "Modeling and experimental characterization of an unterhered magnetic micro-robot," *The International Journal of Robotics Research*, vol. 28, no. 8, pp. 1077–1094, 2009.
- [156] C. Pawashe, S. Floyd, and M. Sitti, "Multiple magnetic microrobot control using electrostatic anchoring," *Applied Physics Letters*, vol. 94, no. 16, p. 164108, 2009.
- [157] R. Pelrine, A. Wong-Foy, B. McCoy, D. Holeman, R. Mahoney, G. Myers, J. Herson, and T. Low, "Diamagnetically levitated robots: An approach to massively parallel robotic systems with unusual motion properties," in *International Conference on Robotics and Automation*, pp. 739–744, 2012.
- [158] T. Petit, L. Zhang, K. E. Peyer, B. E. Kratochvil, and B. J. Nelson, "Selective trapping and manipulation of microscale objects using mobile microvortices," *Nano letters*, vol. 12, no. 1, pp. 156–60, January 2012.

- [159] A. Petruska and J. Abbott, "Optimal permanent-magnet geometries for dipole field approximation," *IEEE Transactions on Magnetics*, vol. 49, no. 2, pp. 811–819, 2013.
- [160] K. E. Peyer, S. Tottori, F. Qiu, L. Zhang, and B. J. Nelson, "Magnetic helical micromachines," *Chemistry (Weinheim an der Bergstrasse, Germany)*, pp. 1–12, November 2012.
- [161] K. E. Peyer, L. Zhang, and B. J. Nelson, "Bio-inspired magnetic swimming microroobts for biomedical applications," *Nanoscale*, vol. 5, pp. 1259–1272, 2013.
- [162] O. Piétrement and M. Troyon, "General equations describing elastic indentation depth and normal contact stiffness versus load," *Journal of Colloid and Interface Science*, vol. 226, no. 1, pp. 166–171, June 2000.
- [163] R. Price, "The AAPM/RSNA physics tutorial for residents: MR imaging safety considerations," *Imaging and Therapeutic Technology*, vol. 19, no. 6, pp. 1641–1651, 1999.
- [164] T. Prodromakis, K. Michelakis, T. Zoumpoulidis, R. Dekker, and C. Toumazou, "Biocompatible encapsulation of CMOS based chemical sensors," in *IEEE Sensors*, pp. 791–794, October 2009.
- [165] E. M. Purcell, "Life at low Reynolds number," American Journal of Physics, vol. 45, no. 1, pp. 3–11, 1977.
- [166] J. S. Randhawa, S. S. Gurbani, M. D. Keung, D. P. Demers, M. R. Leahy-Hoppa, and D. H. Gracias, "Three-dimensional surface current loops in terahertz responsive microarrays," *Applied Physics Letters*, vol. 96, no. 19, p. 191108, 2010.
- [167] S. Rhee, "Surface energies of silicate glasses calculated from their wettability data," Journal of Materials Science, vol. 12, pp. 823–824, 1977.
- [168] J. Richardson and J. Harker, *Chemical Engineering*, vol. 2. Butterworth and Heinemann, 5th ed., 2002.
- [169] M. Roper, R. Dreyfus, J. Baudry, M. Fermigier, J. Bibette, and H. A. Stone, "On the dynamics of magnetically driven elastic filaments," *Journal of Fluid Mechanics*, vol. 554, no. 1, pp. 167–190, April 2006.
- [170] S. Roundy, "On the effectiveness of vibration-based energy harvesting," Journal of Intelligent Material Systems and Structures, vol. 16, no. 10, pp. 809–823, 2005.
- [171] A.-L. Routier-Kierzkowska, A. Weber, P. Kochova, D. Felekis, B. J. Nelson, C. Kuhlemeier, and R. S. Smith, "Cellular force microscopy for in vivo measurements of plant tissue mechanics," *Plant Physiology*, vol. 158, no. 4, pp. 1514–15122, April 2012.
- [172] M. E. Rudd, "Optimum spacing of square and circular coil pairs," *Review of Scientific Instruments*, vol. 39, no. 9, p. 1372, 1968.
- [173] M. S. Sakar and E. B. Steager, "Wireless manipulation of single cells using magnetic microtransporters," in *International Conference on Robotics and Automation*, pp. 2668–2673, 2011.
- [174] M. S. Sakar, E. B. Steager, D. H. Kim, A. A. Julius, M. Kim, V. Kumar, and G. J. Pappas, "Modeling, control and experimental characterization of microbiorobots," *The International Journal of Robotics Research*, vol. 30, no. 6, pp. 647–658, January 2011.

- [175] M. Samuelsson and D. Kirchman, "Degradation of adsorbed protein by attached bacteria in relationship to surface hydrophobicity," *American Society* for Microbiology, vol. 56, pp. 3643–3648, 1990.
- [176] E. Schaler, M. Tellers, A. Gerratt, I. Penskiy, and S. Bergbreiter, "Toward fluidic microrobots using electrowetting," 2012 IEEE International Conference on Robotics and Automation, pp. 3461–3466, May 2012.
- [177] J. F. Schenck, "Safety of strong, static magnetic fields," Journal of Magnetic Resonance Imaging, vol. 12, no. 1, pp. 2–19, July 2000.
- [178] V. Schlageter, "Tracking system with five degrees of freedom using a 2D-array of Hall sensors and a permanent magnet," *Sensors and Actuators A: Physical*, vol. 92, no. 1–3, pp. 37–42, August 2001.
- [179] K. Schmidt-Nielsen, Scaling: Why is Animal Size So Important? Cambridge University Press, 1984.
- [180] D. Schneider, "Electrons unplugged: wireless power at a distance is still far away," *IEEE Spectrum*, pp. 34–39, 2010.
- [181] S. Schuerle, S. Erni, M. Flink, B. E. Kratochvil, and B. J. Nelson, "Three-Dimensional Magnetic Manipulation of Micro- and Nanostructures for Applications in Life Sciences," *IEEE Transactions on Magnetics*, vol. 49, no. 1, pp. 321–330, January 2013.
- [182] S. Senturia, *Microsystem Design*. Springer, 2000.
- [183] W.-M. Shen, H. Chiu, M. Rubenstein, and B. Salemi, "Rolling and climbing by the multifunctional superbot reconfigurable robotic system," in *Proceedings* of the Space Technology International Forum, pp. 839–848, Albuquerque, New Mexico, 2008.
- [184] T. Shibata, T. Sasaya, and N. Kawahara, "Development of in-pipe microrobot using microwave energy transmission," *Electronics and Communications in Japan (Part II: Electronics)*, vol. 84, no. 11, pp. 1–8, November 2001.
- [185] N. Shinohara, "Power Without Wires," IEEE Microwave Magazine, pp. 64–73, December 2011.
- [186] M. Sitti, "Microscale and nanoscale robotics systems: Characteristics, state of the art, and grand challenges," *IEEE Robotics and Automation Magazine*, pp. 53–60, March 2007.
- [187] M. Sitti, "Voyage of the microrobots," Nature, vol. 458, pp. 1121–1122, April 2009.
- [188] M. Sitti and H. Hashimoto, "Controlled pushing of nanoparticles: Modeling and experiments," *IEEE/ASME Transactions on Mechatronics*, vol. 5, no. 2, pp. 199–211, June 2000.
- [189] M. Sitti and H. Hashimoto, "Teleoperated touch feedback from the surfaces at the nanoscale: modeling and experiments," *IEEE/ASME Transactions on Mechatronics*, vol. 8, no. 2, pp. 287–298, June 2003.
- [190] K. Sivaraman, "Functional polypyrrole coatings for wirelessly controlled magnetic microrobots," in *Point-of-Care Healthcare Technologies*, pp. 22–25, 2013.
- [191] H. Skriver and N. Rosengaard, "Surface energy and work function of elemental metals," *Physical Review B*, vol. 46, no. 11, pp. 7157–7168, 1992.
- [192] A. Snezhko and I. S. Aranson, "Magnetic manipulation of self-assembled colloidal asters," *Nature Materials*, vol. 10, pp. 1–6, August 2011.

- [193] A. A. Solovev, Y. Mei, E. Bermúdez Ureña, G. Huang, and O. G. Schmidt, "Catalytic microtubular jet engines self-propelled by accumulated gas bubbles," *Small (Weinheim an der Bergstrasse, Germany)*, vol. 5, no. 14, pp. 1688–92, July 2009.
- [194] J. S. Song, S. Lee, S. H. Jung, G. C. Cha, and M. S. Mun, "Improved biocompatibility of parylene-C films prepared by chemical vapor deposition and the subsequent plasma treatment," *Journal of Applied Polymer Science*, vol. 112, no. 6, pp. 3677–3685, 2009.
- [195] Y. S. Song and M. Sitti, "Surface-tension-driven biologically inspired water strider robots: Theory and experiments," *IEEE Transactions on Robotics*, vol. 23, no. 3, pp. 578–589, 2007.
- [196] P. S. Sreetharan, J. P. Whitney, M. D. Strauss, and R. J. Wood, "Monolithic fabrication of millimeter-scale machines," *Journal of Micromechanics* and Microengineering, vol. 22, no. 5, p. 055027, May 2012.
- [197] E. Steager, C.-B. Kim, J. Patel, S. Bith, C. Naik, L. Reber, and M. J. Kim, "Control of microfabricated structures powered by flagellated bacteria using phototaxis," *Applied Physics Letters*, vol. 90, no. 26, p. 263901, 2007.
- [198] J. Stevens, "Optimized thermal design of small delta T thermoelectric generators," in 34th Intersociety Energy Conversion Engineering Conference, 1999.
- [199] D. Stewart, "Finite-dimensional contact mechanics," *Philosophical Transac*tions Mathematical, Physical and Engineering Sciences, vol. 359, no. 1789, pp. 2467–2482, 2001.
- [200] S. H. Suhr and Y. S. Song, "Biologically inspired miniature water strider robot," in *Robotics: Science and Systems I*, Boston: MIT, 2005.
- [201] O. Sul, M. Falvo, R. Taylor, S. Washburn, and R. Superfine, "Thermally actuated untethered impact-driven locomotive microdevices," *Applied Physics Letters*, vol. 89, p. 203512, 2006.
- [202] B. Sümer and M. Sitti, "Rolling and spinning friction characterization of fine particles using lateral force microscopy based contact pushing," *Jour*nal of Adhesion Science and Technology, vol. 22, no. 5, pp. 481–506, June 2008.
- [203] G. P. Sutton and M. Burrows, "Biomechanics of jumping in the flea," The Journal of Experimental Biology, vol. 214, pp. 836–847, March 2011.
- [204] S. Takeuchi and I. Shimoyama, "Selective drive of electrostatic actuators using remote inductive powering," *Sensors and Actuators A: Physical*, vol. 95, no. 2– 3, pp. 269–273, January 2002.
- [205] G. Taylor, "Analysis of the swimming of microscopic organisms," Proceedings of the Royal Society A: Mathematical, Physical and Engineering Sciences, vol. 209, no. 1099, pp. 447–461, November 1951.
- [206] M. T. Tolley, M. Krishnan, D. Erickson, and H. Lipson, "Dynamically programmable fluidic assembly," *Applied Physics Letters*, vol. 93, no. 25, p. 254105, 2008.
- [207] S. Tottori, N. Sugita, R. Kometani, S. Ishihara, and M. Mitsuishi, "Selective control method for multiple magnetic helical microrobots," *Journal of Micro-Nano Mechatronics*, vol. 6, no. 3–4, pp. 89–95, August 2011.

- [208] S. Tottori, L. Zhang, F. Qiu, K. K. Krawczyk, A. Franco-Obregón, and B. J. Nelson, "Magnetic helical micromachines: Fabrication, controlled swimming, and cargo transport," *Advanced materials*, vol. 24, no. 6, pp. 811–816, February 2012.
- [209] K. Tsuchida, H. M. García-García, W. J. van der Giessen, E. P. McFadden, M. van der Ent, G. Sianos, H. Meulenbrug, A. T. L. Ong, and P. W. Serruys, "Guidewire navigation in coronary artery stenoses using a novel magnetic navigation system: First clinical experience," *Catheterization and Cardiovascular Interventions*, vol. 67, no. 3, pp. 356–63, March 2006.
- [210] H. W. Tung and D. R. Frutiger, "Polymer-based Wireless Resonant Magnetic microrobots," in *International conference on Robotics and Automation*, pp. 715–720, 2012.
- [211] W. R. Tyson and W. A. Miller, "Surface free energies of solid metals: Estimation from liquid surface tension measurements," *Surface Science*, vol. 62, pp. 267–276, 1977.
- [212] P. A. Valberg and J. P. Butler, "Magnetic particle motions within living cells. Physical theory and techniques," *Biophysical Journal*, vol. 52, no. 4, pp. 537–550, October 1987.
- [213] P. Vartholomeos, M. R. Akhavan-sharif, and P. E. Dupont, "Motion planning for multiple millimeter-scale magnetic capsules in a fluid environment," in *IEEE International Conference on Robotics and Automation*, pp. 1927–1932, 2012.
- [214] J. Visser, "On Hamaker constants: A comparison between Hamaker constants and Lifshitz-van der Waals constants," Advances in Colloid and Interface Science, vol. 3, no. 4, pp. 331–363, 1972.
- [215] F. Walther, P. Davydovskaya, S. Zürcher, M. Kaiser, H. Herberg, A. M. Gigler, and R. W. Stark, "Stability of the hydrophilic behavior of oxygen plasma activated SU-8," *Journal of Micromechanics and Microengineering*, vol. 17, no. 3, pp. 524–531, March 2007.
- [216] L. Wang and F. G. Yuan, "Vibration energy harvesting by magnetostrictive material," *Smart Materials and Structures*, vol. 17, no. 4, p. 045009, August 2008.
- [217] M. Wautelet, "Scaling laws in the macro-, micro-and nanoworlds," European Journal of Physics, vol. 22, pp. 601–611, 2001.
- [218] S. Webb, ed., The Physics of Medical Imaging. CRC Press, 2 ed., 2010.
- [219] D. B. Weibel, P. Garstecki, D. Ryan, W. R. DiLuzio, M. Mayer, J. E. Seto, and G. M. Whitesides, "Microoxen: Microorganisms to move microscale loads," *Proceedings of the National Academy of Sciences of the United States of America*, vol. 102, no. 34, pp. 11963–7, August 2005.
- [220] P. N. Wells, "Current status and future technical advances of ultrasonic imaging," *Engineering in Medicine and Biology*, vol. 19, no. 5, pp. 14–20, 2000.
- [221] C. Wiggins and R. Goldstein, "Flexive and propulsive dynamics of elastica at low reynolds number," *Physical Review Letters*, vol. 80, no. 17, pp. 3879–3882, April 1998.
- [222] C. B. Williams, C. Shearwood, M. A. Harradine, P. Mellor, T. S. Birch, and R. B. Yates, "Development of an electromagnetic micro-generator," *IEEE Pro*ceedings — Circuits, Devices and Systems, vol. 148, no. 6, p. 337, 2001.

- [223] J. A. Williams, "Friction and wear of rotating pivots in MEMS and other small scale devices," Wear, vol. 251, no. 1–12, pp. 965–972, October 2001.
- [224] M. Wu, J. W. Roberts, and M. Buckley, "Three-dimensional fluorescent particle tracking at micron-scale using a single camera," *Experiments in Fluids*, vol. 38, no. 4, pp. 461–465, February 2005.
- [225] Y. Xia and G. M. Whitesides, "Soft Lithography," Angewandte Chemie, vol. 37, no. 5, pp. 550–575, 1998.
- [226] A. Yamazaki, M. Sendoh, K. Ishiyama, K. Ichi Arai, R. Kato, M. Nakano, and H. Fukunaga, "Wireless micro swimming machine with magnetic thin film," *Journal of Magnetism and Magnetic Materials*, vol. 272, pp. E1741–E1742, 2004.
- [227] M. Yasui, M. Ikeuchi, and K. Ikuta, "Magnetic micro actuator with neutral buoyancy and 3D fabrication of cell size magnetized structure," in *IEEE International Conference on Robotics and Automation*, pp. 745–750, St. Paul, 2012.
- [228] Z. Ye, E. Diller, and M. Sitti, "Micro-manipulation using rotational fluid flows induced by remote magnetic micro-manipulators," *Journal of Applied Physics*, vol. 112, no. 6, p. 064912, September 2012.
- [229] E. M. Yeatman, "Advances in power sources for wireless sensor nodes," in International Workshop on Body Sensor Networks, pp. 20–21, 2004.
- [230] K. B. Yesin, K. Vollmers, and B. J. Nelson, "Guidance of magnetic intraocular microrobots by active defocused tracking," in *International Conference on Intelligent Robots*, pp. 3309–3314, Ieee, 2004.
- [231] K. B. Yesin, K. Vollmers, and B. J. Nelson, "Modeling and control of untethered biomicrorobots in a fluidic environment using electromagnetic fields," *International Journal of Robotics Research*, vol. 25, no. 5–6, pp. 527–536, 2006.
- [232] M. Yim, W.-M. Shen, B. Salemi, D. Rus, M. Moll, H. Lipson, E. Klavins, and G. S. Chirikjian, "Modular Self-Reconfigurable Robot Systems," *IEEE Robotics and Automation Magazine*, vol. 14, no. 1, pp. 43–52, 2007.
- [233] E. Yoshida, "Micro self-reconfigurable modular robot using shape memory alloy micro-sized robotic module," *Journal of Robotics and Mechatronics*, vol. 13, pp. 212–219, 2001.
- [234] E. Yoshida, S. Kokaji, S. Murata, K. Tomita, and H. Kurokawa, "Micro self-reconfigurable robot using shape memory alloy," *Journal of Robotics and Mechatronics*, vol. 13, no. 2, pp. 212–219, 2001.
- [235] M. Yuce and A. Demirel, "The effect of nanoparticles on the surface hydrophobicity of polystyrene," *European Physics Journal*, vol. 64, pp. 493–497, 2008.
- [236] L. Zhang, J. J. Abbott, L. Dong, B. E. Kratochvil, D. Bell, and B. J. Nelson, "Artificial bacterial flagella: fabrication and magnetic control," *Applied Physics Letters*, vol. 94, p. 064107, 2009.
- [237] L. Zhang, J. J. Abbott, L. Dong, K. E. Peyer, B. E. Kratochvil, H. Zhang, C. Bergeles, and B. J. Nelson, "Characterizing the swimming properties of artificial bacterial flagella," *Nano Letters*, vol. 9, no. 10, pp. 3663–7, October 2009.

- [238] L. Zhang, T. Petit, K. E. Peyer, and B. J. Nelson, "Targeted cargo delivery using a rotating nickel nanowire," *Nanomedicine*, vol. 8, no. 7, pp. 1074–1080, March 2012.
- [239] L. Zhang, K. E. Peyer, and B. J. Nelson, "Artificial bacterial flagella for micromanipulation," *Lab-on-a-Chip*, vol. 10, no. 17, pp. 2203–2215, September 2010.